

AHM5 MAGNETIC SSI ABSOLUTE SINGLE TURN ENCODERS, AHM5 RANGE

Introduction

AHM5 is a new magnetic absolute single turn encoders generation. It characterizes itself by its strong robustness of the mechanical and electro-magnetic parts:



Features

- Application fields : agriculture, construction, forestry vehicles, medical applications, solar panels...
- Magnetic technology, contactless.
- Strong robustness with its reinforced bearing block and its stopped bearings.
- Available resolution up to 12 bits per revolution.
- Universal supply from 5 to 30Vdc.
- Also available : analog, PWM and CANopen outputs.
- Available in option : Extended temperature range (up to -20..+125°C), IP67/IP69K...



Material	Shaft: Stainless steel Cover: Zinc alloy Body: aluminium						
Bearings	6 000 series						
Maximal loads	Axial : 100 N Radial : 200 N						
Shaft inertia	$\leq 0,4.10^{-6} \text{ kg.m}^2$						
Torque	$\leq 7.10^{-3} \text{N.m}$						
Nominal max. speed	6 000 min ⁻¹						
Encoder weight (approx.)	0,300 kg						
Isolation	500 Veff						
EMC	EN 61000-6-4 EN 61000-6-2						

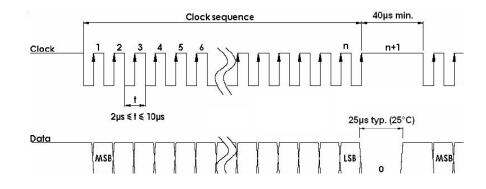


Operating temperature	-20 + 85 °C (T° encoder)						
Storage temperature	-20 + 85 °C						
Protection	IP 65						
Shocks (EN60068-2-27)	\leq 2000m.s ⁻² (during 6 ms)						
Vibrations (EN60068-2-6)	≤ 200m.s ⁻² (55 2 000 Hz)						
Theoretical mechanical lifetime 10º turns (Faxial / Fradial)							
100 N / 200 N 3							

Electrical

Power supply	5 – 30Vdc
Comsumption without load	<40mA (at 24Vdc)
Resolution	12 bits
Accuracy	± 0,3%
Repeatability	± 0,1%
Introduction	<1s
Refresh rate	< 400µs
Input signal clock CLK	Per optocoupler
Output signal DATA	line - driver RS422

SSI TRANSMISSION



Transmission: Transmission up to 400m at 100kHz in function of the cable characteristics.

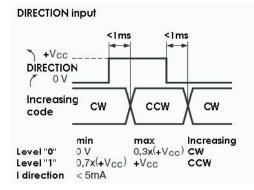
Cable: High security of transmission by using shielded cable and twisted pairs.

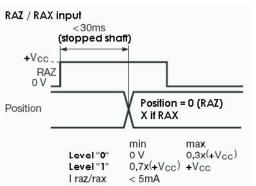
*Consult us for length > 100m.



STANDARD SSI CONNECTION

		+ Vcc	0 V	Clk+	Data+	RAZ	Data-	Clk-	Direction	Ground
S5	SSI cable PUR 8230/050	BN/GN Brown/ Green	WH/GN White/ Green	GN Green	GY Gray	BU Blue	PK Pink	BN Brown	WH White	General shielding
S 6	M23 12 pinouts	1	2	3	4	5	6	7	9	Connector body

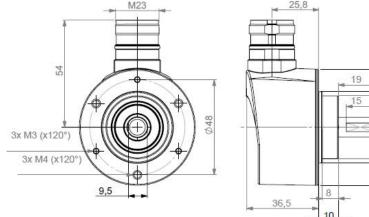


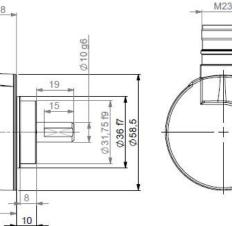


Nota : Do not connect other pinouts, connect DIRECTION and RAZ to a potential (RAZ at 0V if not used)

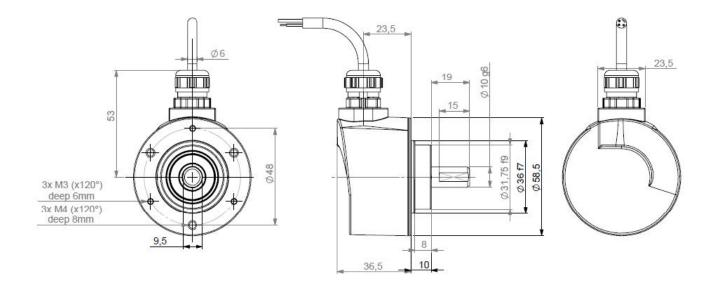
8

AHM5_10 WITH S6 CONNECTION (RADIAL M23)





AHM5_10 WITH S5 CONNECTION (RADIAL CABLE)





Example : AHM5 10-PCSG-12-S5R020

(Contact the factory for special versions , ex : stainless steel version, connections...) Made in France

	AHM5_	10	-	Р	CS	G	-	12	-	S 5	R020
Family											
AHM5											
Shaft Ø											
06 = Shaft 6mm 10 = Shaft 10mm											
Supply											
P = 5 to 30Vdc											
Output stage ——											
CS = SSI without parity CP = SSI even parity CI = SSI odd parity											
Code											
B = Binary G = Gray											
Resolution											
12 = 4096 points per revolution	on (2 ¹²)										
Connection ——											
S5 = SSI PUR cable S6 = M23 12 pinouts											
Connection orienta	tion										
A020 = Axial Cable 2m B020 = Badial Cable 2m											

A020 = Axial Cable 2m R020 = Radial Cable 2m A = axial R = Radial

AGENCY APPROVALS & CERTIFICATIONS

Made in France

CONTACT US

+1 (800) 350 2727

+33 (3) 88 20 8080

Asia Pacific

ext 2808

sensors@sensata.com

Europe, Middle East & Africa

position-info.eu@sensata.com

sales.isasia@list.sensata.com

Rest of Asia +886 (2) 27602006

China +86 (21) 2306 1500

Japan +81 (45) 277 7117

Korea +82 (31) 601 2004

India +91 (80) 67920890

Americas

Page 5

Sensata Technologies, Inc. ("Sensata") data sheets are solely intended to assist designers ("Buyers") who are developing systems that incorporate Sensata products (also referred to herein as "components"). Buyer understands and agrees that Buyer remains responsible for using its independent analysis, evaluation and judgment in designing Buyer's systems and products. Sensata data sheets have been created using standard laboratory conditions and engineering practices. Sensata has not conducted any testing other than that specifically described in the published documentation for a particular data sheet. Sensata may make corrections, enhancements, improvements and other changes to its data sheets or components without notice.

Buyers are authorized to use Sensata data sheets with the Sensata component(s) identified in each particular data sheet. HOWEVER, NO OTHER LICENSE, EXPRESS OR IMPLIED, BY ESTOPPEL OR OTHERWISE TO ANY OTHER SENSATA INTELLECTUAL PROPERTY RIGHT, AND NO LICENSE TO ANY THIRD PARTY TECHNOLOGY OR INTELLECTUAL PROPERTY RIGHT, IS GRANTED HEREIN. SENSATA DATA SHEETS ARE PROVIDED "AS IS". SENSATA MAKES NO WARRANTIES OR REPRESENTATIONS WITH REGARD TO THE DATA SHEETS, OR USE OF THE DATA SHEETS, EXPRESS, IMPLIED OR STATUTORY, INCLUDING ACCURACY OR COMPLETENESS. SENSATA DISCLAIMS ANY WARRANTY OF TITLE AND ANY IMPLIED WARRANTIES OF MERCHANTABILITY, FITNESS FOR A PARTICULAR PURPOSE, QUIET ENJOYMENT, QUIET POSSESSION, AND NON-INFRINGEMENT OF ANY THIRD PARTY INTELLECTUAL PROPERTY RIGHTS WITH REGARD TO SENSATA SHEETS OR USE OF SENSATA DATA SHEETS OF USE THEREOF.

All products are sold subject to Sensata's terms and conditions of sale supplied at www.sensata.com SENSATA ASSUMES NO LIABILITY FOR APPLICATIONS ASSISTANCE OR THE DESIGN OF BUYERS' PRODUCTS. BUYER ACKNOWLEDGES AND AGREES THAT IT IS SOLELY RESPONSIBLE FOR COMPLIANCE WITH ALL LEGAL, REGULATORY AND SAFETY-RELATED REQUIREMENTS CONCERNING ITS PRODUCTS, AND ANY USE OF SENSATA COMPONENTS IN ITS APPLICATIONS, NOTWITHSTANDING ANY APPLICATIONS-RELATED INFORMATION OR SUPPORT THAT MAY BE PROVIDED BY SENSATA.

Mailing Address: Sensata Technologies, Inc., 529 Pleasant Street, Attleboro, MA 02703, USA.