

4000 SERIES

TEMPERATURE SENSOR PROBE

Introduction

The 4000 series temperature sensor probe is a universal cable temperature sensor probe utilizing a highly accurate Class AA PT1000 RTD. The sensor is based on a small diameter brass housing for fast response time with a four crimp seal to the silicon wire insulation for increased ingress protection. The 4000 series also offers adhesive-lined heatshrink over the housing to wire connection for added wire strain relief and further robustness to moisture ingress.

Built for tough applications the 4000 series is an ideal choice for HVAC equipment, heat pumps, water heaters, industrial heating and cooling equipment.



Features

- Highly accurate PT1000 RTD (Class AA)
- 5.9mm diameter brass probe
- IP69K
- -40 85°C operating temperature range
- 100nF Capacitor for electrical noise reduction
- Outer polyolefin heatshrink
- RoHS compliant

Applications

- HVAC Equipment
- Heat Pumps
- Water Heaters
- · Industrial Heating and Cooling Equipment



Electrical

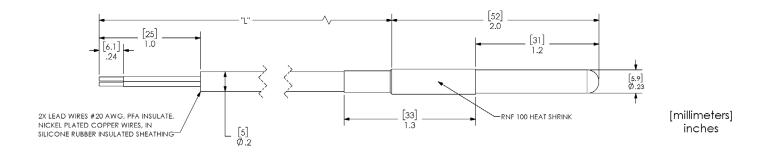
Output at Temperature	1000 ohms at 0°C PTC -40-0°C: R(t) = R ₀ x (1+At+Bt²+C[t-100]t³) 0-85°C: R(t) = R ₀ x (1+At+Bt²) R0 = 1000 A = 3.91x10 ⁻³ B = -5.78x10 ⁻⁷ C = -5.78x10 ⁻¹² t = temperature in °C
Accuracy ⁽¹⁾	Class AA (F0.1) RTD with +/-0.1 °C accuracy at 0 °C
Recommended Supply Current ⁽²⁾	≤0.3 milliamps
Output Response Time (T63)	≤18 seconds from stagnant ambient air temperature to 0°C glycol bath
Surge Immunity	IEC 6100-4-5, ten 1KV surge pulses using a 1.2/50 micro second profile

Physical

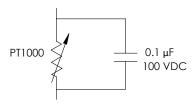
Vibration	20-2000 Hz, 3 axis with imposed resonance frequencies (engine vibration) 33 Hz 25 G's (transportation vibration)
Mechanical Shock	50 G's, 3 axis per MIL-STD 202G Method 213B, Condition A
Drop (any Axis)	1 meter
Humidity	100% condensing
Ingress Protection	IP69K
Operating Temperature	-40°C to 85°C
Storage Temperature	-40°C to 100°C



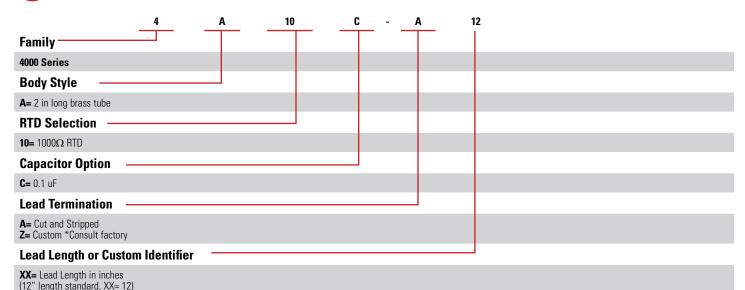
Wire length will vary with options selected











0

GENERAL NOTE

(1) RTD accuracy specified based on RTD sense element. Additional packaging into full sensor probe may result in slight additional inaccuracies (2) Supply current above 0.3mA could lead to self-heating of the RTD and cause inaccurate temperature measurements



AGENCY APPROVALS & CERTIFICATIONS







RISK OF MATERIAL DAMAGE AND HOT ENCLOSURE

- The product's side panels may be hot, allow the product to cool before touching
- Follow proper mounting instructions including torque values
- Do not allow liquids or foreign objects to enter this product

Failure to follow these instructions can result in serious injury, or equipment damage.

Page 3

Sensata Technologies, Inc. ("Sensata") data sheets are solely intended to assist designers ("Buyers") who are developing systems that incorporate Sensata products (also referred to herein as "components"). Buyer understands and agrees that Buyer remains responsible for using its independent analysis, evaluation and judgment in designing Buyer's systems and products. Sensata data sheets have been created using standard laboratory conditions and engineering practices. Sensata has not conducted any testing other than that specifically described in the published documentation for a particular data sheet. Sensata may make corrections, enhancements, improvements and other changes to its data sheets or components without notice.

Buyers are authorized to use Sensata data sheets with the Sensata component(s) identified in each particular data sheet. HOWEVER, NO OTHER LICENSE, EXPRESS OR IMPLIED, BY ESTOPPEL OR OTHERWISE TO ANY OTHER SENSATA INTELLECTUAL PROPERTY RIGHT, AND NO LICENSE TO ANY THIRD PARTY TECHNOLOGY OR INTELLECTUAL PROPERTY RIGHT, IS GRANTED HEREIN. SENSATA DATA SHEETS ARE PROVIDED "AS IS". SENSATA MAKES NO WARRANTIES OR REPRESENTATIONS WITH REGARD TO THE DATA SHEETS OR USE OF THE DATA SHEETS, EXPRESS, IMPLIED OR STATUTORY, INCLUDING ACCURACY OR COMPLETENESS. SENSATA DISCLAIMS ANY WARRANTY OF TITLE AND ANY IMPLIED WARRANTIES OF MERCHANTABILITY, FITNESS FOR A PARTICULAR PURPOSE, QUIET ENJOYMENT, QUIET POSSESSION, AND NON-INFRINGEMENT OF ANY THIRD PARTY INTELLECTUAL PROPERTY RIGHTS WITH REGARD TO SENSATA DATA SHEETS OR USE THEREOF.

All products are sold subject to Sensata's terms and conditions of sale supplied at www.sensata.com SENSATA ASSUMES NO LIABILITY FOR APPLICATIONS ASSISTANCE OR THE DESIGN OF BUYERS' PRODUCTS. BUYER ACKNOWLEDGES AND AGREES THAT IT IS SOLELY RESPONSIBLE FOR COMPLIANCE WITH ALL LEGAL, REGULATORY AND SAFETY-RELATED REQUIREMENTS CONCERNING ITS PRODUCTS, AND ANY USE OF SENSATA COMPONENTS IN ITS APPLICATIONS, NOTWITHSTANDING ANY APPLICATIONS-RELATED INFORMATION OR SUPPORT THAT MAY BE PROVIDED BY SENSATA.

Mailing Address: Sensata Technologies, Inc., 529 Pleasant Street, Attleboro, MA 02703, USA.

CONTACT US

Americas

+1 (888) 438 2214 sensors@sensata.com

Europe, Middle East & Africa

+31 (74) 357 8156

temperature-info.eu@sensata.com

Asia Pacific

sales.isasia@list.sensata.com China +86 (21) 2306 1500 Japan +81 (45) 277 7117 Korea +82-10-9218-1179 India +91 (80) 67920890 Rest of Asia +886 (2) 27602006 ext 2808