

9360 SERIES

SINGLE AND DUAL OUTPUT ROTARY POSITION SENSOR

Introduction

The 9360 Series rotary sensor is a non-contacting Hall effect device with up to 360° of rotation and single or dual outputs. This rugged design is ideally suited for continuous rotation applications where reliability and durability are a priority. The sensor provides absolute position at power on and offers two completely isolated outputs. The packaging is similar to other BEI® devices and meets the severe durability requirements that are typical in off-highway and agriculture environments. This combination of magnet, sensor and sealed packaging offers excellent temperature stability and corrosion resistance. The sensor can be configured for Analog (voltage) or PWM output. These programmability features are configured at the factory and allow for greater flexibility in creating custom limited electrical angle outputs (i.e.±20° degrees for full scale) with short turnaround times. Fully sealed, (meeting and/or exceeding IP67 and IP69K standards) the 9360 is resistant to contamination and moisture. An integrally molded 6-pin Metri-Pack or Ampseal connector makes a sealed connection with industry standard mating connectors. The 2 outputs are available in either inverse option (9360) or direct option (9362).



Features

- Fully programmable: The standard sensor provides 15°-360° electrical degrees. Multiple outputs with limited electrical angles up to 360° and temperature compensation are also available
- Compression molded Neodymium magnets: Provide excellent temperature stability and corrosion resistance
- Ratiometric analog output or PWM output: Reduced sensitivity to voltage changes
- Factory programming through connector: Allows for quick turn-around on custom electrical angles
- Sealed construction: IP66 / IP67, 6-pin I/O interface to Packard Electric Metri-Pack Pull-to-Seat 150.2 Series P/N 12162261 or P/N 12162260 connector; Ampseal 16 - 6 position, P/N 776433-1sealed receptacle housings 2-Row
- Temperature range: -40° to +125°C standard
- Operating life: 35M cycles; Over one million cycles at 1kg side load



Mechanical

Range	0° to 360° with no stops/no spring,allowing for continuous rotations*		
Spring/Rotor Return Direction Options	0° to 180° with spring return options 1 & 2; 0° to 360° with no spring option 3 (other, custom limited angles ranges available)		
Mounting	2 x 4.5mm Ø on 32mm centers		
Shaft	6mm Ø with 4.6mm flat		
Termination	Metri-Pack or Ampseal		
Housing	Glass filled PBT (Polybutylene terephthalate)		
Life	35 M cycles; 1 M cycles w/1kg side load		
Frequency Response	1 kHz minimum		
Rotational Torque	0.025 - 0.110 N-m		
Weight	35 grams (approx.)		

Electrical

Active Electrical Angle	15° to 360° in 15° increments (no spring option). 15° to 165° in 15° increments (spring option)		
Input Voltage	5.0 V±0.25V DC		
Overvoltage Protection	20V		
Reverse Polarity Protection	Yes		
Short Circuit Protection	10VDC		
Output Signal	5% to 95% Analog Ratiometric/PWM*		
Resolution	12 Bit		
Accuracy	±0.6% of full scale at room temperature ±0.9% of full scale over operating temperature range		
EMC	100 V/m (14 kHz-1 GHz range)		
ESD	8kV		
Input current	18mA maximum per output 36mA maximum total (both channels)		

Environmental

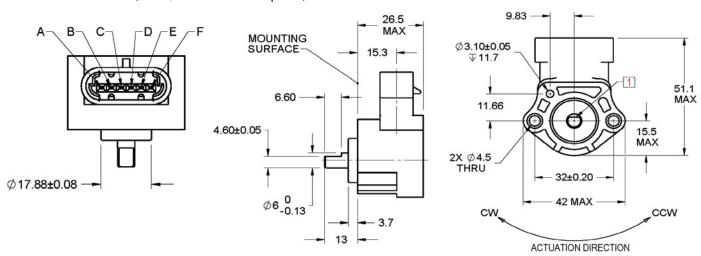
Sealing	IP67 and IP69K per DIN 40050-9		
Vibration	10G peak, 20 - 2,000 Hz		
Humidity	95% RH @ 40° C		
Liquid Exposure	Salt water, cola, motor oil, ethylene glycol, paint, diesel fuel		
RoHS	Yes		
Operating Temperature Range	-40°C to +125°C		
Storage Temperature Range	-40°C to +125°C		
Shock	50Gs, half-sine pulse, 5 msec duration		

^{*}Different outputs and mechanical range(s) available

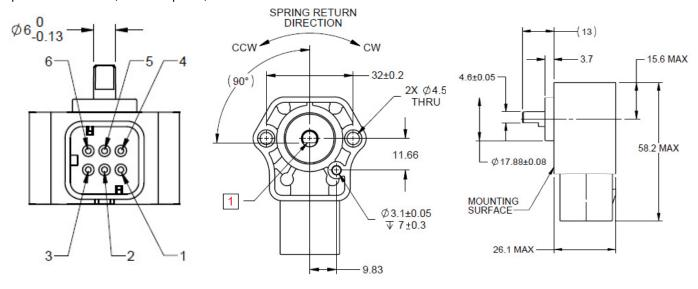


TOLERANCES, UNLESS OTHERWISE NOTED: x.x=+/-0.3 x.xx=+/-0.13 All dimensions are in millimeters

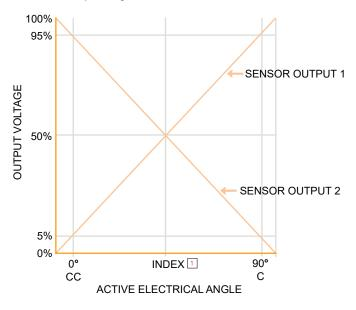
MetriPack connector (9360, 9361 & 9362 Option)



Ampseal connector (9360A Option)



Output signal 9360

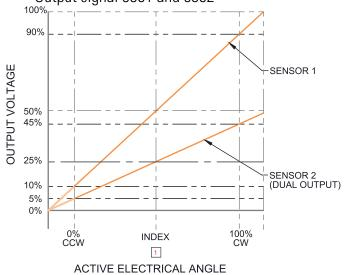


Connector Pin Outputs 9360

	METRI-PACK		AMPSEAL	
	SENSOR 1	SENSOR 2	SENSOR 1	SENSOR 2
Vs	F	В	1	4
OUTPUT	С	D	2	5
GROUND	Е	А	3	6

1 SHAFT FLAT IS SHOWN WITH SENSOR AT 50%±3% VOLTAGE (INDEX)

Output signal 9361 and 9362



Connector Pin Outputs 9361 and 9362

	METRI-PACK		
	SENSOR 1	SENSOR 2	
Vs	F	В	
OUTPUT	С	D	
GROUND	Е	А	

SHAFT FLAT IS SHOWN WITH SENSOR 1 AT 50%±3% VOLTAGE (INDEX) SHAFT FLAT IS SHOWN WITH SENSOR 2 AT 25%±3% VOLTAGE (INDEX)



*Spring return: available for active electrical angles

15° to 165° only

9360 Family 9360: Dual Channel - Inverse Outputs 9361: Single Channel 9362: Dual Channel - Direct Outputs **Termination** Blank: Metri-Pack A: Ampseal 16 - 6 position (for 9360 only) Standard Electrical Angles 015 = +/- 7.5°; 030 = +/-15°; 045= +/- 22.5°, $060 = +/-30^{\circ}$, etc. up to $360 = +/-180^{\circ}$ NOTE: Other angles available, consult factory **Spring/ Rotor Return Direction** 1: Counter Clockwise Spring Return 2: Clockwise Spring Return 3: No Spring, Continuous Rotation

Page 4

Sensata Technologies, Inc. ("Sensata") data sheets are solely intended to assist designers ("Buyers") who are developing systems that incorporate Sensata products (also referred to herein as "components"). Buyer understands and agrees that Buyer remains responsible for using its independent analysis, valuation, and judgment in designing Buyer's systems and products. Sensata data sheets have been created using standard laboratory conditions and engineering practices. Sensata has not conducted any testing other than that specifically described in the published documentation for a particular datasheet. Sensata may make corrections, enhancements, improvements, and other changes to its data sheets or components without notice.

Buyers are authorized to use Sensata datasheets with the Sensata component(s) identified in each particular datasheet. HOWEVER, NO OTHER LICENSE, EXPRESS OR IMPLIED, BY ESTOPPEL OTHERWISE TO ANY OTHER SENSATA INTELLECTUAL PROPERTY RIGHT, AND NO LICENSE TO ANY THIRD PARTY TECHNOLOGY OR INTELLECTUAL PROPERTY RIGHT, IS GRANTED HEREIN. SENSATA DATASHEETS ARE PROVIDED "AS IS". SENSATA MAKES NO WARRANTIES OR REPRESENTATIONS WITH REGARD TO THE DATASHEETS OR USE OF THE DATASHEETS, EXPRESS, IMPLIED, OR STATUTORY, INCLUDING ACCURACY OR COMPLETENESS. SENSATA DISCLAIMS ANY WARRANTY OF TITLE AND ANY IMPLIED WARRANTIES OF MERCHANTABILITY, FITNESS FOR A PARTICULAR PURPOSE, QUIET ENJOYMENT, QUIET POSSESSION, AND NON-INFRINGEMENT OF ANY THIRD PARTY INTELLECTUAL PROPERTY RIGHTS WITH REGARD TO SENSATA DATASHEETS OR USE THEREOF.

All products are sold subject to Sensata's terms and conditions of sale supplied at www.sensata.com SENSATA ASSUMES NO LIABILITY FOR APPLICATIONS ASSISTANCE OR THE DESIGN OF BUYERS' PRODUCTS. BUYER ACKNOWLEDGES AND AGREES THAT IT IS SOLELY RESPONSIBLE FOR COMPLIANCE WITH ALL LEGAL, REGULATORY, AND SAFETY-ELATED REQUIREMENTS CONCERNING ITS PRODUCTS, AND ANY USE OF SENSATA COMPONENTS IN ITS APPLICATIONS, NOTWITHSTANDING ANY APPLICATIONS-RELATED INFORMATION OR SUPPORT THAT MAY BE PROVIDED BY SENSATA.

Mailing Address: Sensata Technologies, Inc., 529 Pleasant Street, Attleboro, MA 02703, USA

CONTACT US

Americas

+1 (800) 350 2727 sensors@sensata.com **Europe, Middle East & Africa** +33 (3) 88 20 8080

position-info.eu@sensata.com

Asia Pacific sales isasia@

sales.isasia@list.sensata.com China +86 (21) 2306 1500 Japan +81 (45) 277 7117 Korea +82 (31) 601 2004 India +91 (80) 67920890 Rest of Asia +886 (2) 27602006 ext 2808