

CHM9

BISS ABSOLUTE SINGLE TURN ENCODERS

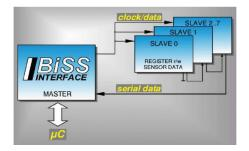
Introduction

Especially designed for heavy-duty (steel, paper, wood — mills, cranes ...) Compact and robust conception. Excellent resistance to shocks/vibrations and to extreme axial/radial loads. Also available in SSI or parallel output and fieldbus: CanOpen, DeviceNet, Profibus.

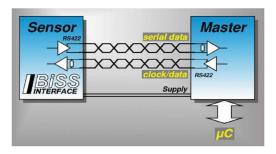


Features

- Bi-directional
- Synchronous-serial communication
- Short cycle times
- Up to 8 slaves with one master
- Multicycle data transmission



The BiSS Interface master—slave concept supports up to 8 data sources in one or more devices.



BiSS Interface wiring with unidirectional lines (one sensor with several slave levels, for example).

CHM9 BiSS encoder is slave 0. Consult us in the case of other slave number $\ensuremath{\mathsf{S}}$





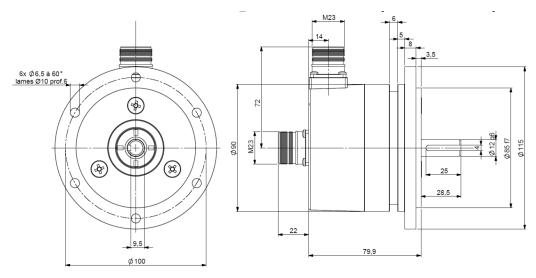
Material	Cover: Zinc Alloy Body: Aluminum Shaft: Stainless Steel					
Bearings	6001 series					
Maximal Loads	Axial: 100 N Radial: 200 N					
Shaft Inertia	≤ 15.10 ⁻⁶ kg.m ²					
Torque	≤ 10.10 ⁻³ N.m					
Permissable Max. Speed	9,000 min ⁻¹					
Continuous Max. Speed	6,000 min ⁻¹					
Shaft Seal	Viton double lips					
Shocks (EN60068-2-27)	≤ 500 m.s ⁻² (during 6 ms)					
Vibrations (EN60068-2-6)	≤ 200 m.s ⁻² (10 1,000 Hz)					
EMC	EN 61000-6-4, EN 61000-6-2					
Isolation	1,000 Veff					
Encoder Weight (Approx.)	1,100kg zinc alloy cover, alu body 2,400kg zinc alloy cover, stainless steel body 2,600kg stainless steel cover and body					
Operating Temperature	- 20 + 90°C (encoder T°)					
Storage Temperature	- 40 + 100°C					
Protection (EN 60529)	IP 65					
Theoretical mechanical lifetime 10° turns (F _{axial} / F _{radial})						
20 N / 30 N	360					
50 N / 100 N	18					
100 N / 200 N	2,2					

Electrical Data

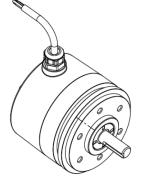
Power Supply Vcc	5 to 30Vdc (polarity protected)				
Consumption Without Load	Max 100mA				
Introduction	<1 s				
Inputs	DIRECTION and RESET				
Outputs	Level high \geq 2,5V (for I=20mA) Load high \leq -20mA BiSS: RS-422 Level low \leq 0,5Vdc (for I=20mA) Load low \leq 20mA				



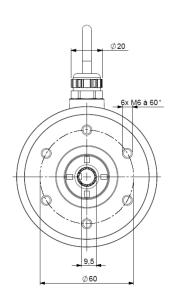
CHM9_11 connection S6 or S8 (radial or axial)

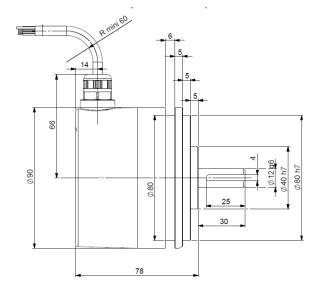






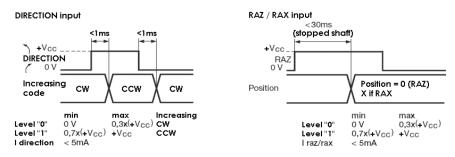
CHM9_12 connection S5R (radial cable)







Туре	Vcc	0V	Clk+	Data+	RAZ	Data-	Clk-	Direction
S6	1	2	3	4	5	6	7	9
S 5	BN/GN Brown/Green	WH/GN White/Green	GN Green	GY Grey	BU Blue	PK Pink	BN Brown	WH White
S8	8	1	3	2	6	10	11	5

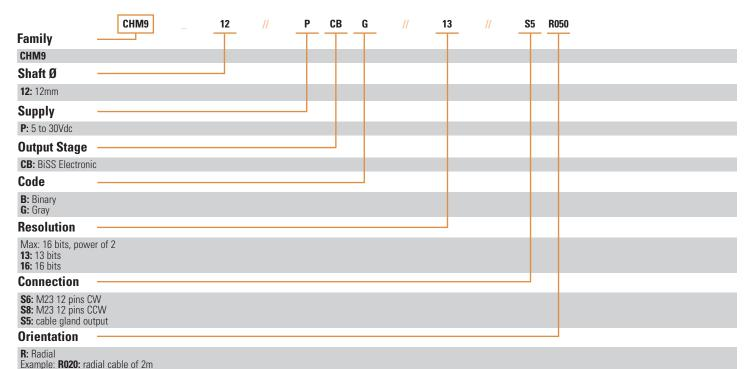


Note: Do not connect other pinouts, connect DIRECTION and RAZ to a potential (RAZ at 0V if not used)



Example: CHM9 12//PCBG//13//S5R050

Contact the factory for special versions, ex: special flanges, electronics, connections...



Monitoring function available in option:

- of the code coherence
- of the LED internal regulated current loop
- of temperature range with 2 limits

Input / output avalable in option:

- ERROR output for monitoring functions
- Sine & Cosine outputs without index, 2048ppr (option: 4096 ppr)
- A & B incremental outputs without index, 2048ppr (option: 4096 ppr)



AGENCY APPROVALS & CERTIFICATIONS



Made in France Page 5

Revised 3/22/18

Sensata Technologies, Inc. ("Sensata") data sheets are solely intended to assist designers ("Buyers") who are developing systems that incorporate Sensata products (also referred to herein as "components"). Buyer understands and agrees that Buyer remains responsible for using its independent analysis, evaluation and judgment in designing Buyer's systems and products. Sensata data sheets have been created using standard laboratory conditions and engineering practices. Sensata has not conducted any testing other than that specifically described in the published documentation for a particular data sheet. Sensata may make corrections, enhancements, improvements and other changes to its data sheets or components without notice.

Buyers are authorized to use Sensata data sheets with the Sensata component(s) identified in each particular data sheet. HOWEVER, NO OTHER LICENSE, EXPRESS OR IMPLIED, BY ESTOPPEL OR OTHERWISE TO ANY OTHER SENSATA INTELLECTUAL PROPERTY RIGHT, AND NO LICENSE TO ANY THIRD PARTY TECHNOLOGY OR INTELLECTUAL PROPERTY RIGHT, IS GRANTED HEREIN. SENSATA DATA SHEETS ARE PROVIDED "AS IS". SENSATA MAKES NO WARRANTIES OR REPRESENTATIONS WITH REGARD TO THE DATA SHEETS OR USE OF THE DATA SHEETS, EXPRESS, IMPLIED OR STATUTORY, INCLUDING ACCURACY OR COMPLETENESS. SENSATA DISCLAIMS ANY WARRANTY OF TITLE AND ANY IMPLIED WARRANTIES OF MERCHANTABILITY, FITNESS FOR A PARTICULAR PURPOSE, QUIET ENJOYMENT, QUIET POSSESSION, AND NON-INFRINGEMENT OF ANY THIRD PARTY INTELLECTUAL PROPERTY RIGHTS WITH REGARD TO SENSATA DATA SHEETS OR USE THEREOF.

All products are sold subject to Sensata's terms and conditions of sale supplied at www.sensata.com SENSATA ASSUMES NO LIABILITY FOR APPLICATIONS ASSISTANCE OR THE DESIGN OF BUYERS' PRODUCTS. BUYER ACKNOWLEDGES AND AGREES THAT IT IS SOLELY RESPONSIBLE FOR COMPLIANCE WITH ALL LEGAL, REGULATORY AND SAFETY-RELATED REQUIREMENTS CONCERNING ITS PRODUCTS, AND ANY USE OF SENSATA COMPONENTS IN ITS APPLICATIONS, NOTWITHSTANDING ANY APPLICATIONS-RELATED INFORMATION OR SUPPORT THAT MAY BE PROVIDED BY SENSATA.

Mailing Address: Sensata Technologies, Inc., 529 Pleasant Street, Attleboro, MA 02703, USA.

CONTACT US

Americas

+1 (800) 350 2727 - Option 1 sales.beisensors@sensata.com **Europe, Middle East & Africa** +33 (3) 88 20 8080 position-info.eu@sensata.com **Asia Pacific**

sales.isasia@list.sensata.com China +86 (21) 2306 1500 Japan +81 (45) 277 7117 Korea +82 (31) 601 2004 India +91 (80) 67920890 Rest of Asia +886 (2) 27602006 ext 2808