# EAR-007 & EAR-008 MODELS

The incremental encoder splitter is a data interface that is designed to address two different motion controllers at same time. The splitter can manage inputs from TTL/RS422, sine 1Vpp and HTL encoders signals, and deliver these in two selectable outputs HTL or TTL/RS422, giving the possibility to share the signals with two industrial grades of different motion controllers types (drive, display, PLC, etc.). Moreover, used in conjunction with 11-30V / RS422 data interface encoders, the splitter can then be integrated into very long cables process loop between sensing and motion controllers; thanks to the use of a 11-30V power supply for the encoders, the voltage drops concerns with long cables are solved, and it avoids the use of specific cables needed for long distances.



#### Features

- Usable with standard incremental encoders
- Supplies power to encoder from 11 V to 30V
- Reduces cabling cost
- Avoids need of encoder redundancy
- Permits to address signal to 2 different motion devices

Sensata

**Technologies** 

#### Applications

- Steel, Paper, Glass, Mills Industries
- Conveyors
- Motor feedback



### Mechanical

	EAR-007	EAR-008
Housing Material	Polyamid, grey color	
Dimensions (W x H x D)	22.5 x 108 x 114.5mm	
Fixing mode	DIN rail	
Weight	140g	

#### Electrical

	EAR-007	EAR-008
Splitter power supply +Vin	11-30Vdc 250mA (*)	
Encoder power supply	+Vin, 200mA max.	
Max encoder frequency	300kHz	
Encoder input	TTL/RS422 or sine 1Vpp	HTL
Output 1	Selectable: TTL/RS422 or HTL	
Output 2	Selectable: TTL/RS422 or HTL	
Input connection from encoder	Terminal connector	
Outputs connection to controllers	Terminal blocks	

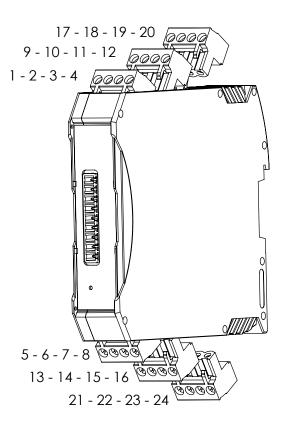
## **Environmental & Standards Conformity**

Protection (EN 60529)	IP20	
Humidity (EN 60068-2-38)	$93\%$ @ $65^\circ$ C for electronics (Housing may show mechanical deformations when cumulating high humidity with high temperature cycles)	
Shock (EN60068-2-27)	300m.s <sup>-2</sup> (during 11 ms)	
Vibration (EN60068-2-6)	Amplitude 3.5 mm or acceleration 50 m.s <sup>-2</sup> (10 200 Hz)	
Operating temperature	-20°C to +65°C	
Storage temperature	-20°C to +70°C	
EMC Immunity Test	EN 61000-6-2:2016	
EMC Emission Test	EN 61000-6-4:2018	
Isolation	500 Veff	

# **Electrical Connections**

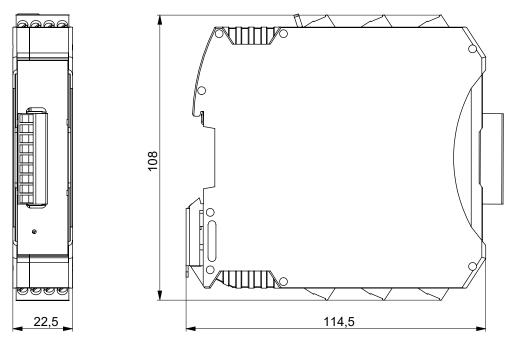
9 poles connector		
PIN	SIGNAL	
9	Encoder A	
8	Encoder A/	
7	Encoder B	
6	Encoder B/	
5	Encoder Z	
4	Encoder Z/	
3	Vin	
2	0V	
1	Shield	

	Terminal blocks		
PIN	SIGNAL		
1	Unit power supply Vin : 11-30V		
4	Unit power supply : 0V		
2	OUT1_Z		
3	OUT1_Z/		
9	OUT1_A		
10	OUT1_A/		
11	OUT1_B		
12	OUT1_B/		
17	Pin 18 & 17 strapped : OUT1 interface = RS422 Pin 18 & 19 strapped : OUT1 interface = HTL		
18			
19			
20	Cable Shield		
5	Unit power supply Vin : 11-30V (*)		
8	Unit power supply : 0V (*)		
6	OUT2_Z		
7	OUT2_Z/		
13	OUT2_A		
14	OUT2_A/		
15	OUT2_B		
16	OUT2_B/		
21			
22	Pin 22 & 21 strapped : OUT2 interface = RS422 Pin 22 & 23 strapped : OUT2 interface = HTL		
23			
24	Cable Shield		



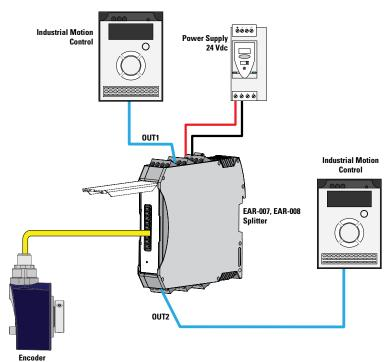
(\*) PIN1 and PIN5 internally connected (\*) PIN4 and PIN8 internally connected







- 1. Clip the splitter on the DIN rail.
- 2. Check the power supply is switched off and make the terminal blocks electrical connections per wiring table printed on the product.
- 3. Check or configure the jumpers' positions.
- 4. Power on the devices.





For a safe installation according to the required level needed in the application, refer to the User Manual. The User Manual provides the technical information (drawings, electrical data, etc...) for a safe integration.

ORDERING OPTIONS	Example : EAR-007
EAR - 007	
Family	
EAR	
Model	
007: Splitter for TTL/RS422 or sine 1Vpp encoder interface 008: Splitter for HTL encoder interface	



**AGENCY APPROVALS & CERTIFICATIONS** 





Description	Part Number
Jumper (Included)	8213/105

**CONTACT US** 

+33 (3) 88 20 8080

**Asia Pacific** 

ext 2808

+1 (800) 350 2727 - Option 1

sales.beisensors@sensata.com

**Europe, Middle East & Africa** 

position-info.eu@sensata.com

sales.isasia@list.sensata.com

Rest of Asia +886 (2) 27602006

China +86 (21) 2306 1500

Japan +81 (45) 277 7117

Korea +82 (31) 601 2004

India +91 (80) 67920890

Sensata Technologies, Inc. ("Sensata") data sheets are solely intended to assist designers ("Buyers") who are developing systems that incorporate Sensata products (also referred to herein as "components"). Buyer understands and agrees that Buyer remains responsible for using its independent analysis, evaluation and judgment in designing Buyer's systems and products. Sensata data sheets have been created using standard laboratory conditions and engineering practices. Sensata has not conducted any testing other than that specifically described in the published documentation for a particular data sheet. Sensata may make corrections, enhancements, improvements and other changes to its data sheets or components without notice.

Buyers are authorized to use Sensata data sheets with the Sensata component(s) identified in each particular data sheet. HOWEVER, NO OTHER LICENSE, EXPRESS OR IMPLIED, BY ESTOPPEL OR OTHERWISE TO ANY OTHER SENSATA INTELLECTUAL PROPERTY RIGHT, AND NO LICENSE TO ANY THIRD PARTY TECHNOLOGY OR INTELLECTUAL PROPERTY RIGHT, IS GRANTED HEREIN. SENSATA DATA SHEETS ARE PROVIDED "AS IS". SENSATA MAKES NO WARRANTIES OR REPRESENTATIONS WITH REGARD TO THE DATA SHEETS, EXPRESS, IMPLIED OR STATUTORY, INCLUDING ACCURACY OR COMPLETENESS. SENSATA DATA SHEETS ANY WARRANTY OF TITLE AND ANY IMPLIED WARRANTIES OF MERCHANTABILITY, FITNESS FOR A PARTICULAR PURPOSE, QUIET ENJOYMENT, QUIET POSSESSION, AND NON-INFRINGEMENT OF ANY THIRD PARTY INTELLECTUAL PROPERTY RIGHTS WITH REGARD TO SENSATA DATA SHEETS OR USE THEROF.

All products are sold subject to Sensata's terms and conditions of sale supplied at <u>www.sensata.com</u> SENSATA ASSUMES NO LIABILITY FOR APPLICATIONS ASSISTANCE OR THE DESIGN OF BUYERS' PRODUCTS. BUYER ACKNOWLEDGES AND AGREES THAT IT IS SOLELY RESPONSIBLE FOR COMPLIANCE WITH ALL LEGAL, REGULATORY AND SAFETY-RELATED REQUIREMENTS CONCERNING ITS PRODUCTS, AND ANY USE OF SENSATA COMPONENTS IN ITS APPLICATIONS, NOTWITHSTANDING ANY APPLICATIONS-RELATED INFORMATION OR SUPPORT THAT MAY BE PROVIDED BY SENSATA.

Mailing Address: Sensata Technologies, Inc., 529 Pleasant Street, Attleboro, MA 02703, USA.

#### www.sensata.com