

Power Terminals
Zinc Plated M12 X 1.75 Bolt
Stainless M12 X 1.75 Flanged Nut

Torque 15-22 Nm [130-200 in-lb]

Mounting Hardware
M6 [1/4 in] Bolts (not incl.)

Torque 2-4 Nm [18-35 in-lb]

Mating Connector Deutsch DT06-08S

*GIGAVAC sells mating connector as assembly or component package. See Accessories pg 2.

12V - 48V

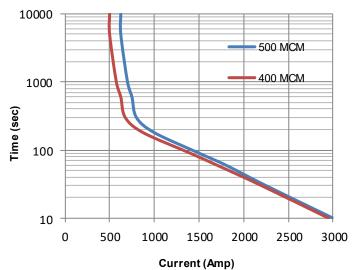
MX16

Chassis Mount | Contactor 600A



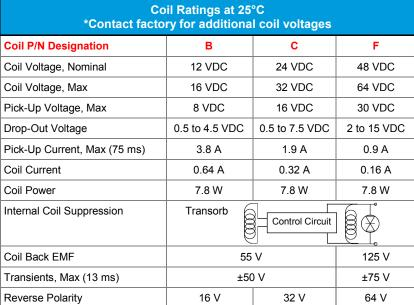
Key Features			
EPIC® Seal	Ceramic to metal braze. Gas filled hermetic chamber protects key components. Exceeds IP69K standard		
Temperature	Tested to temperatures up to 200°C		
Contacts / Form	Silver / SPST / NO		
Coil	Efficient two coil design with no PWM or EMI emissions. Coil suppression built in		
High Shock and Vibration	For rugged environments, off-road and tracked vehicles		
Installation	Not direction sensitive		
Reference	MIL-R-6106, RoHS		

Current Carry vs Time with 85°C terminal temperature rise




P.O. Box 4428 Santa Barbara, CA 93140			CA 93140	
			+805-684-8401	
www.gig	avac.com	info@gigavac.com	+805-684	-8401

Te	chnical Specification	Ordering Key		
Continuous Current	600A w/ 500MCM (see graph on reverse)			
Max Current—1 sec	4000A	MX16_ E _		
Max Current—10 sec	3000A	₹ • •		
Max Current—90 sec	1500A	Coil Voltage: /		
Contact Voltage Drop (max)	150mV at 600A	B = 12V C = 24V		
Insulation Resistance (min)	100MΩ (50MΩ after life)	F = 48V		
Dielectric Withstanding	2200 VRMS (1050 VRMS after life)	Auxiliary Contacts: /		
Operate Time (max)	20 msec (include bounce)	Blank = none		
Release Time (max)	12 msec	B = SPST, Normally Open C = SPST, Normally Closed		
Weight	1.9 lb (900 grams)	C = 3F31, Normany Closed		
Res	istive Load Switching	Power Circuit and Installation		
600A at 24 VDC	100,000 cycles	COIL +		
Mechanical Life	300,000 cycles	1727374		
Fault Interrupt @ 28VDC	4000A			
Environmental Specifications				
Seal	Hermetic, 10 E-9 atm cc/sec	AUX		
Temperature Range	-55°C to +90°C	A2(+)0—		
Shock	Sawtooth @ 20G, 11ms, ½ Sine @ 25G, 11ms	(Optional) Auxiliary contacts		
Vibration	10-2000 Hz, 20G	\(\lambda(\)) \(\)		
Water / Steam	2750 psi waterjet, 105 psi steam, boiling water	Pin6 O		
Salt Spray Corrosion	MIL-STD-810G	NO: Pin1(-) —		
Resistant to corrosion, chem	icals, and fungal growth	Pin2(+)——		
Auxiliary contacts (optional) - Form A, SPST Normally Open		į		
Auxiliary contacts (o	ptional) - Form A, SPST Normally Open	Pin6 O		
Auxiliary contacts (o Switching Current (max)	ptional) - Form A, SPST Normally Open 2A at 28VDC	Pin6 O A NC:		



0.1mA at 5V

Switching Current (min)



Options and Accessories			
0696-1	Components (not assembled) for mating Deutsch connector, non-aux		
0696-2	Components (not assembled) for mating Deutsch connector, w/ aux		
0697-1	Assembled mating Deutsch connector for non-aux versions		
0697-2	Assembled mating Deutsch connector for versions w/ auxiliaries		

GIGAVAC®			P.O. Box 4428 Santa Barbara, CA 93140	
www.gi	gavac.com	info@gigavac.com	+805-684-8401	
Rev 5	27/Jan/22	© 2013 GIGAVAC, LLC	Page 2 of 2	MX16

Datasheets provided by Sensata Technologies, Inc., its subsidiaries and/or affiliates ("Sensata") are solely intended to assist third parties ("Buyers") who are developing systems that incorporate Sensata products (also referred to herein as "components"). Buyer understands and agrees that Buyer remains responsible for using its independent analysis, valuation, and judgment in designing Buyer's systems and products. Sensata datasheets have been created using standard laboratory conditions and engineering practices. Sensata has not conducted any testing other than that specifically described in the published documentation for a particular datasheet. Sensata may make corrections, enhancements, improvements, and other changes to its datasheets or components without notice.

Buyers are authorized to use Sensata datasheets with the Sensata component(s) identified in each particular datasheet. HOWEVER, NO OTHER LICENSE, EXPRESS OR IMPLIED, BY ESTOPPEL OR OTHERWISE TO ANY OTHER SENSATA INTELLECTUAL PROPERTY RIGHT, AND NO LICENSE TO ANY THIRD PARTY TECHNOLOGY OR INTELLECTUAL PROPERTY RIGHT, IS GRANTED HEREIN. SENSATA DATASHEETS ARE PROVIDED "AS IS". SENSATA MAKES NO WARRANTIES OR REPRESENTATIONS WITH REGARD TO THE DATASHEETS OR USE OF THE DATASHEETS, EXPRESS, IMPLIED, OR STATUTORY, INCLUDING ACCURACY OR COMPLETENESS. SENSATA DISCLAIMS ANY WARRANTY OF TITLE AND ANY IMPLIED WARRANTIES OF MERCHANTABILITY, FITNESS FOR A PARTICULAR PURPOSE, QUIET ENJOYMENT, QUIET POSSESSION, AND NON-INFRINGEMENT OF ANY THIRD PARTY INTELLECTUAL PROPERTY RIGHTS WITH REGARD TO SENSATA DATASHEETS OR USE THEREOF.

All products are sold subject to Sensata's terms and conditions of sale supplied at www.sensata.com. SENSATA ASSUMES NO LIABILITY FOR APPLICATIONS ASSISTANCE OR THE DESIGN OF BUYERS' PRODUCTS. BUYER ACKNOWLEDGES AND AGREES THAT IT IS SOLELY RESPONSIBLE FOR COMPLIANCE WITH ALL LEGAL, REGULATORY, AND SAFETY-RELATED REQUIREMENTS CONCERNING ITS PRODUCTS, AND ANY USE OF SENSATA COMPONENTS IN ITS APPLICATIONS, NOTWITHSTANDING ANY APPLICATIONS-RELATED INFORMATION OR SUPPORT THAT MAY BE PROVIDED BY SENSATA.

Mailing Address: Sensata Technologies, Inc., 529 Pleasant Street, Attleboro, MA 02703, USA

CONTACT US

Regional head offices:

United States of America

Sensata Technologies Attleboro, MA

Phone: 508-236-3800

E-mail: support@sensata.com

Netherlands

Sensata Technologies Holland B.V.

Hengelo

Phone: +31 74 357 8000 E-mail: support@sensata.com

China

Sensata Technologies China Co., Ltd.

Shanghai

Phone: +8621 2306 1500 **E-mail:** support@sensata.com

Copyright © 2023 Sensata Technologies, Inc.